

	NAME	DATE
DRAWN	NjM	8/6/21
CHECKED		
ENG APPR.		

TEMPLATE WBG\$A8.5x42TTA FLOORPLAN

inTech Trailers

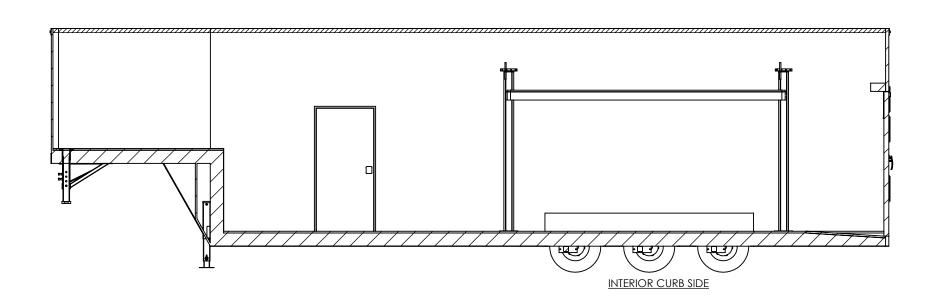
PROPRIETARY AND CONFIDENTIAL

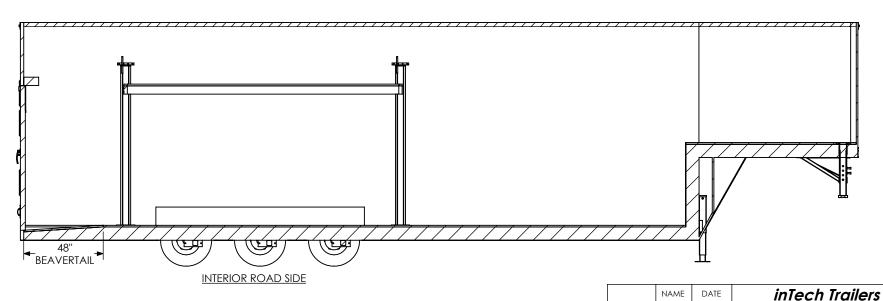
THE INFORMATION CONTRIBUTION IS THE SOLE PROPERTY OF INTECH TRAILERS. ANY REPRODUCTION IN PART OR AS A WHOLE WITHOUT THE WRITTEN PERMISSION OF INTECH TRAILERS IS PROHIBITED.

ALL DIMENSIONS ARE IN INCHES AND ARE NOMINAL. DIMENSIONS ON ACTUAL TRAILER MAY VARY FROM WHAT IS SHOWN ON PRINT BASED ON ACTUAL FRAMING AND TRAILER STRUCTURE. UNLESS NOTED AS CRITICAL

REV. DWG. NO. Α WBGSA8.5 TTA Trailer Assembly SCALE: 1:58 SHEET 1 OF 4

GRID = 12" x 12"





STANDARD:

- INTERIOR HEIGHT - 120"

- ENTRANCE DOOR - 36"

PROPRIETARY AND CONFIDENTIAL

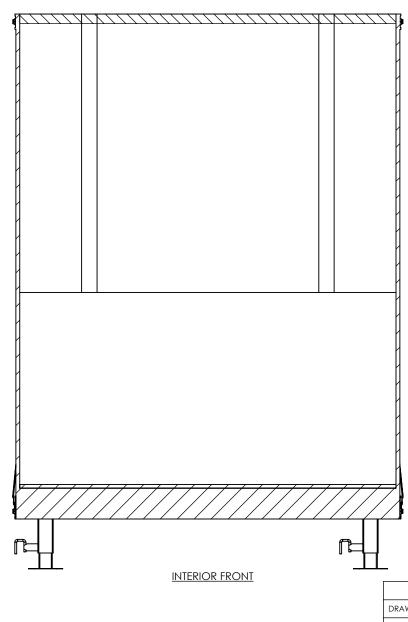
THE INFORMATION CONTAINED IN THIS DRAWING IS THE SOLE PROPERTY OF INTECH TRAILERS. ANY REPRODUCTION IN PART OR AS A WHOLE WITHOUT THE WRITTEN PERMISSION OF INTECH TRAILERS IS PROHIBITED.

	NAME	DATE	
DRAWN	NjM	8/6/21	
CHECKED			
ENG APPR.			

ALL DIMENSIONS ARE IN INCHES AND ARE NOMINAL. DIMENSIONS ON ACTUAL TRAILER MAY VARY FROM WHAT IS SHOWN ON PRINT BASED ON ACTUAL FRAMING AND TRAILER STRUCTURE. UNLESS NOTED AS CRITICAL

TEMPLATE WBG\$A8.5x42TTA INTERIOR SIDES

DWG. NO. REV. WBG\$A8.5 TTA Trailer Assembly SHEET 2 OF 4 SCALE: 1:58



PROPRIETARY AND CONFIDENTIAL

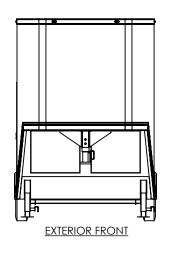
THE INFORMATION CONTRIBUTION IS THE SOLE PROPERTY OF INTECH TRAILERS. ANY REPRODUCTION IN PART OR AS A WHOLE WITHOUT THE WRITTEN PERMISSION OF INTECH TRAILERS IS PROHIBITED.

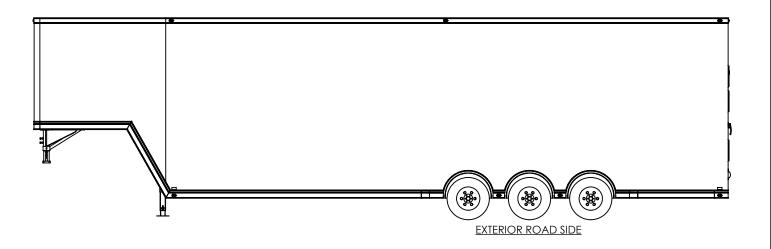
NAME DATE DRAWN NJM 8/6/21 CHECKED ENG APPR.

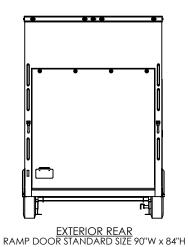
ALL DIMENSIONS ARE IN INCHES AND ARE NOMINAL. DIMENSIONS ON ACTUAL TRAILER MAY VARY FROM WHAT IS SHOWN ON PRINT BASED ON ACTUAL FRAMING AND TRAILER STRUCTURE. UNLESS NOTED AS CRITICAL

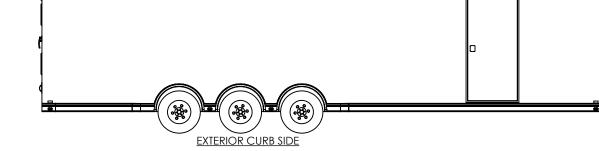
TEMPLATE WBGSA8.5x42TTA INTERIOR FRONT

DWG. NO.		REV.
WBGSA8.5 TTA Trailer Assembly		Α
SCALE: 1:25	SHEET 3 C	F 4









PROPRIETARY AND CONFIDENTIAL

THE INFORMATION CONTAINED IN THIS DRAWING IS THE SOLE PROPERTY OF INTECH TRAILERS. ANY REPRODUCTION IN PART OR AS A WHOLE WITHOUT THE WRITTEN PERMISSION OF INTECH TRAILERS IS PROHIBITED.

	NAME	DATE
DRAWN	NjM	8/6/21
CHECKED		
ENG APPR.		

ALL DIMENSIONS ARE IN INCHES AND ARE NOMINAL. DIMENSIONS ON ACTUAL TRAILER MAY VARY FROM WHAT IS SHOWN ON PRINT BASED ON ACTUAL FRAMING AND TRAILER STRUCTURE. UNLESS NOTED AS CRITICAL

inTech Trailers

TEMPLATE WBGSA8.5x42TTA EXTERIOR SIDES

 DWG. NO.
 REV.

 WBGSA8.5 TTA Trailer Assembly
 A

 SCALE: 1:70
 SHEET 4 OF 4

T:\SolidWorks CAD\Work Standards\Grid Prints\BGSA\